CHHATNA CHANDIDAS MAHAVIDYALAYA REPORT ENROLMENT 2023-24

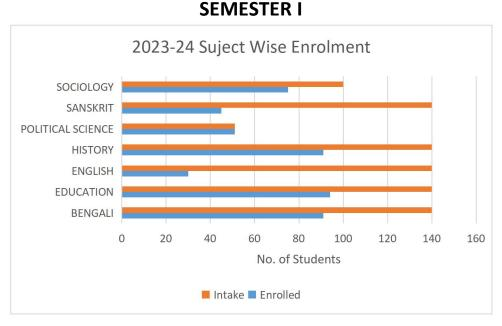
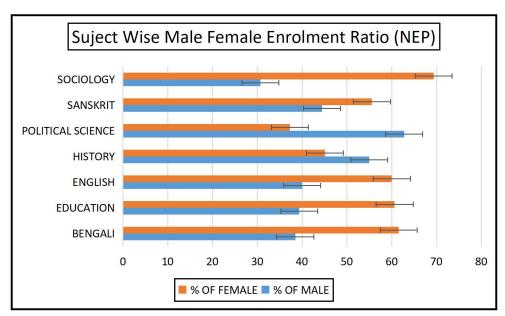


Figure No.1

The enrolment ratio falls far short of the intake capacity in almost all the major subjects except in Political Science major in which the intake capacity and the enrolment ratio are same.



The illustration defines the highest female enrolment ratio in the subject of Sociology Major and the highest male enrolment ratio in the subject of Political Science Major. In the Subjects of English, Education and Bengali major, there is a parity in female enrolment ratio as well as uniformity in male enrolment ratio.

didas A



Figure No.2

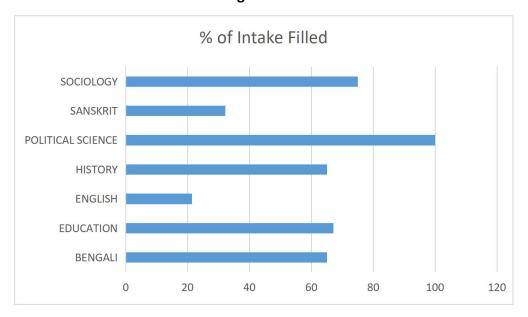


Figure No.3

The graphical chart shows the cent percent intake in Political Science major. The lowest intake is visible in English major. Uniform percentage(66-68%) of intake is completed in subjects of History, Education and Bengali Major.

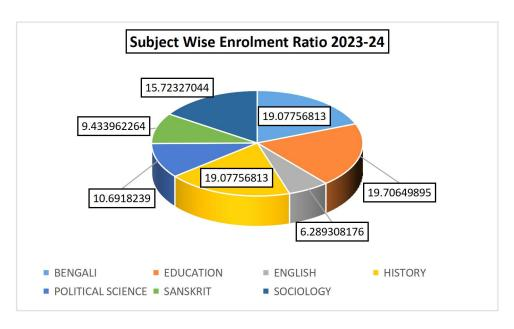


Figure No.4

There is uniformity in the percentage of student enrolment ratio in the subjects of History, Bengali and Education Major. The lowest percentage of student enrolment ratio is marked in the subject of English Major.



Principal
Chhatna Chandidas Mahavidyalaya
Chhatna, Bankura

Subject Wise Male Female Enrolment 2023-24

SUBJECTS	MALE	FEMALE	TOTAL	% OF MALE	% OF FEMALE
BENGALI	35	56	91	38.46154	61.53846
EDUCATION	37	57	94	39.3617	60.6383
ENGLISH	12	18	30	40	60
HISTORY	50	41	91	54.94505	45.05495
POLITICAL SCIENCE	32	19	51	62.7451	37.2549
SANSKRIT	20	25	45	44.44444	55.55556
SOCIOLOGY	23	52	75	30.66667	69.33333

Subject Wise Male Female Enrolment 2023-24

SUBJECTS	Enrolled	Intak e	SUBJECTS	% of Subject Share
BENGALI	91	140	BENGALI	19.07
EDUCATION	94	140	EDUCATION	19.70
ENGLISH	30	140	ENGLISH	6.28
HISTORY	91	140	HISTORY	19.07
POLITICAL SCIENCE	51	51	POLITICAL SCIENCE	10.69
SANSKRIT	45	140	SANSKRIT	9.433
SOCIOLOGY	75	100	SOCIOLOGY	15.72
	477	851		

Bankura 2007 and Chhatno

Principal
Chhatna Chandidas Mahavidyalaya
Chhatna, Bankura

Malauka Sinha